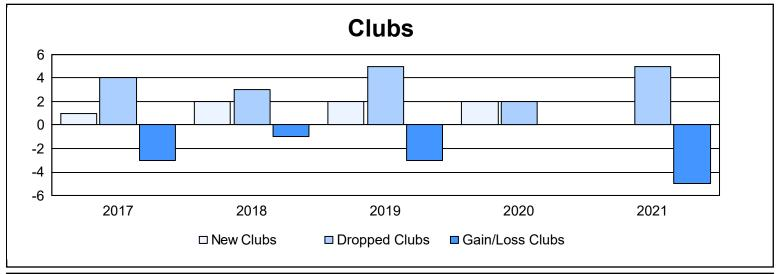
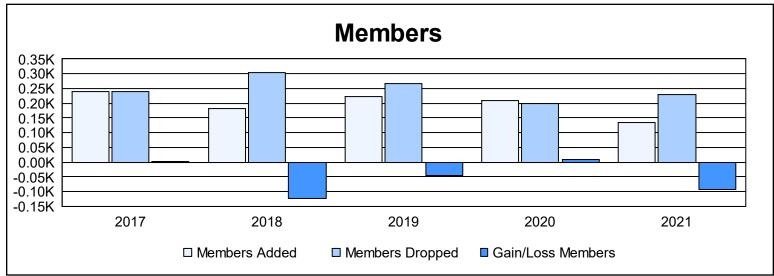
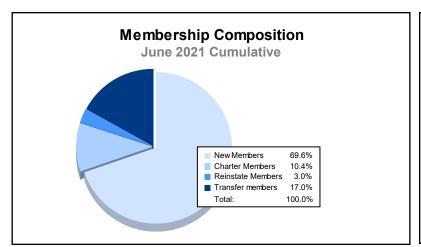
District 118 Y

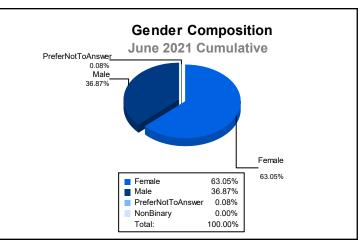
As of June 2021 Cumulative

Year	New Clubs	Dropped Clubs	Gain/ Loss Clubs	New Members	Charter Members	Reinstate Members	Transfer Members	Total Member Added	Total Members Dropped	Gain/ Loss Members
2016-2017	1	4	-3	185	40	3	11	239	238	1
2017-2018	2	3	-1	104	60	7	11	182	305	-123
2018-2019	2	5	-3	120	78	5	18	221	267	-46
2019-2020	2	2	0	123	71	6	8	208	198	10
2020-2021	0	5	-5	94	14	4	23	135	228	-93
Average	1	4	-2	125	53	5	14	197	247	-50









MBR0065 Page 2 of 2 11/15/2021 2:31:56AM